



# Adaro Energy Tbk March 2021

A land the set of the

53 8

### Disclaimer



These materials have been prepared by PT Adaro Energy Tbk (the "Company") and have not been independently verified. No representation or warranty, expressed or implied, is made and no reliance should be placed on the accuracy, fairness or completeness of the information presented or contained in these materials. The Company or any of its affiliates, advisers or representatives accepts no liability whatsoever for any loss howsoever arising from any information presented or contained in these materials. The information presented or contained in these materials.

These materials contain statements that constitute forward-looking statements. These statements include descriptions regarding the intent, belief or current expectations of the Company or its officers with respect to the consolidated results of operations and financial condition of the Company. These statements can be recognized by the use of words such as "expects," "plan," "will," "estimates," "projects," "intends," or words of similar meaning. Such forward-looking statements are not guarantees of future performance and involve risks and uncertainties, and actual results may differ from those in the forward-looking statements as a result of various factors and assumptions. The Company has no obligation and does not undertake to revise forward-looking statements to reflect future events or circumstances.

These materials are for information purposes only and do not constitute or form part of an offer, solicitation or invitation of any offer to buy or subscribe for any securities of the Company, in any jurisdiction, nor should it or any part of it form the basis of, or be relied upon in any connection with, any contract, commitment or investment decision whatsoever. Any decision to purchase or subscribe for any securities of the Company should be made after seeking appropriate professional advice.

## **Key Questions**

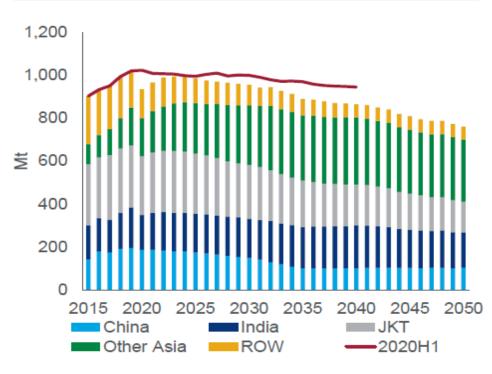


- What are the recent trends in coal market and coal price?
- What is the progress of Adaro's projects?
- How will your strategy to diversify the business model benefit Adaro?
- What is Adaro's approach to ESG?

## Solid long-term outlook supported by emerging Asia



#### Seaborne thermal coal demand by region (Mt)

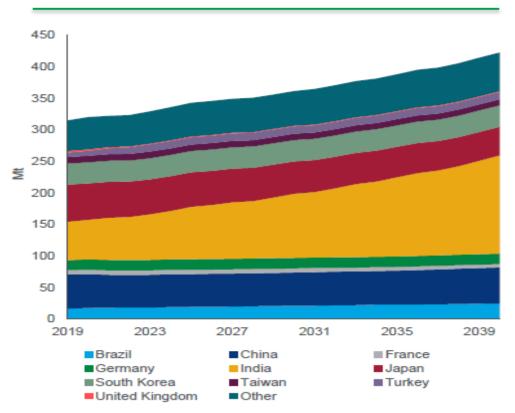


Source: Wood Mackenzie

Note: JKT (Japan, Korea, Taiwan); RoW (rest of the world)

Source: Wood Mackenzie, Global thermal coal long-term outlook H2 2020 slidepack

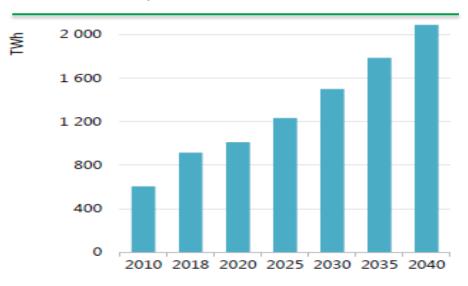
#### Global metallurgical coal imports demand (Mt)



Source: Wood Mackenzie, Global metallurgical coal long-term outlook H2 2019 slidepack

 $\bullet \bullet \bullet$ 

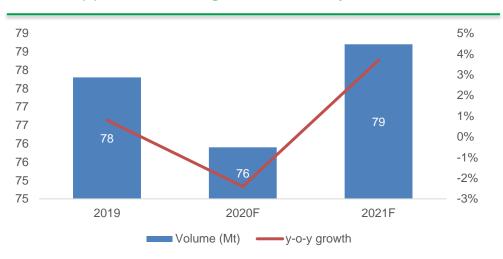
## As demand for electricity and steel grows to adaro



SEA electricity demand more than double to 2040

Source: Southeast Asia Energy Outlook 2019, International Energy Agency 2019

#### ASEAN (5) steel demand grows moderately in the short-term



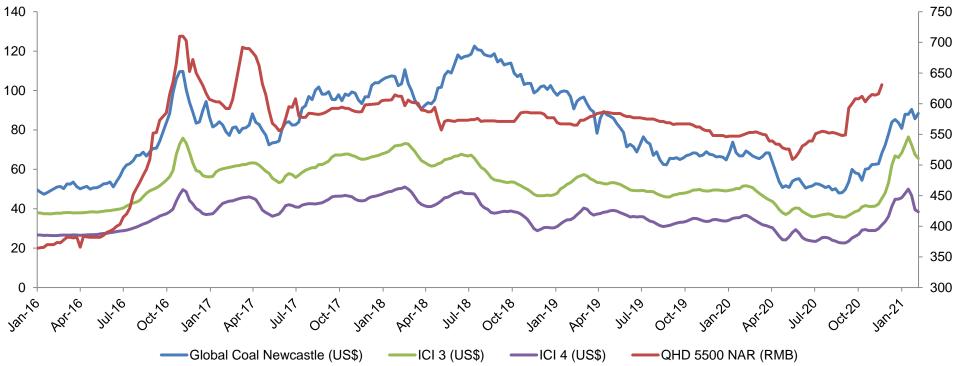
ASEAN (5): Indonesia, Malaysia, Philippines, Thailand, Vietnam Source: Worldsteel Association Short Range Outlook June 2020

#### **Overview of Southeast Asia**

- The region is home to around 655 million people and 45 million people is still without access to electricity.
- Its growth in electricity demand, at 6% CAGR, has been among the fastest in the world as the region aims for universal access to electricity by 2030.
- □ Coal has been the fastest growing fuel in SEA's energy mix.
- Coal with low pollutant content will be more favoured in the market as many countries try to control emission and new power plants utilize advanced boiler system.

 $\diamond \diamond \diamond$ 

## Stronger Demand and Tight Supply Drive **adaro**



- □ The slowing economy and decline in power demand impacted coal industry in most part of 2020.
- Stricter import control from China in 3Q20 curtailed demand from seaborne coal further in the already oversupplied market, and coal suppliers adjusted production volume responding to the demand downturn.
- However, seaborne coal market began to rebalance in 4Q20. The reopening of economic activities and colder winter in Northeast Asia have boosted power demand in key coal importing countries. Coupled with the limited supply due to La Nina, seaborne market prices rallied in the end of 2020.



## Performance of Adaro Energy



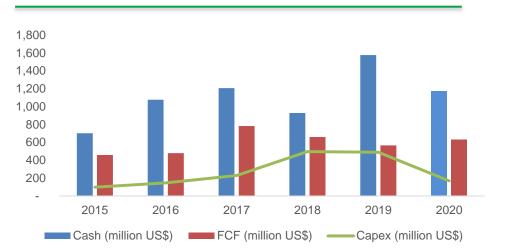


 $\bullet \bullet \bullet$ 

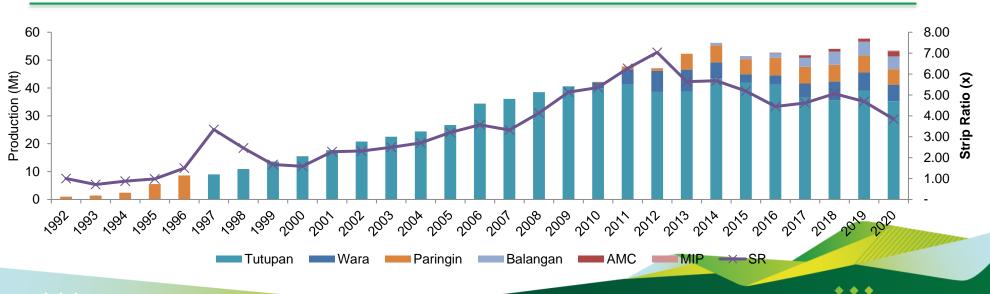
## Solid financials backed by strong operations adaro



#### Improving financial position Strong cash balance and free cash flow generation



#### Over two decades of production experience through various coal cycles

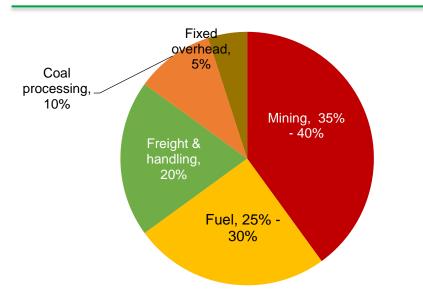


 $\diamond \diamond \diamond$ 

8

## Cost control – key for strong performance





#### Adaro's estimated coal cash cost breakdown (2020)

#### Electrification to reduce the usage of diesel gensets



#### Strong operational EBITDA generation and healthy operational EBITDA margin



- Consistently delivers on operational EBITDA target and performed in-line with guidance.
- Healthy operational EBITDA margin on the back of better cost control from integrated business model.

• • •

9

## Operational excellence and efficiency



We are able to deliver solid results amid the challenging market

OPERATIONAL	2020	2019	% Change
Production (Mt)	54.53	58.03	-6%
Sales (Mt)	54.14	59.18	-9%
OB removal (Mbcm)	209.48	272.09	-23%
FINANCIAL (US\$ millions, unless indicated)	2020	2019	% Change
Net Revenue	2,535	3,457	-27%
Core Earnings	405	635	-36%
Operational EBITDA	883	1,207	-27%
Cash	1,174	1,576	-26%
Net Debt	167	374	-55%
Capex	169	489	-65%
Free Cash Flow	630	566	11%
Operational EBITDA Margin	34.8%	34.9%	0%
Net Debt to Equity (x)	0.04	0.09	-5%
Net Debt to Last 12 months Operational EBITDA (x)	0.19	0.31	-12%
Cash from Operations to Capex (x)	4.55	2.01	254%



## Snapshot of Adaro Energy





### Who We Are



IDX-listed integrated mining and energy company with eight business pillars built to create value and achieve sustainable growth

Integrated pit-to-power business model with control over each part of the coal supply chain



#### Eight business pillars to support future growth



#### Our strategy to create maximum value

- □ Organic growth from current reserves base.
- Focus on improving efficiency of coal supply chain and cost control.
- Product diversification, increase reserves and diversify location.
- Continue to deepen integration and improve contribution from non-coal mining businesses.





## **Adaro Mining**

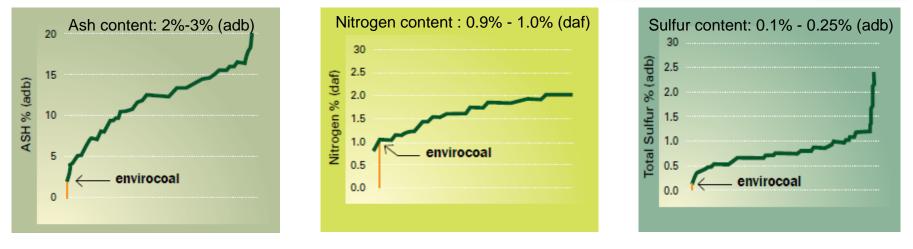
# Large coal reserves and diverse portfolio across



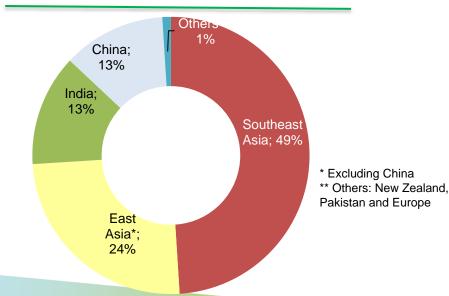
## Unique coal product and strong customer base with focus on emerging Asia



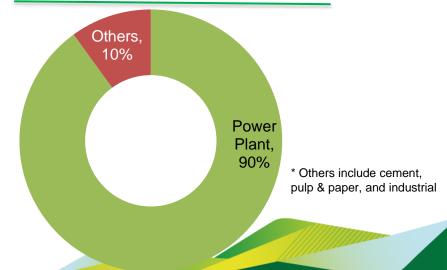
Envirocoal is among the lowest pollutant content coal in the seaborne market



#### Customer geographical breakdown (2020)



#### Customer type by volume (2020)



 $\diamond \diamond \diamond$ 





Adaro Services and Adaro Logistics

 $\bullet \bullet \bullet$ 

## Ensuring operational excellence



Strengthens Adaro Group's Earnings Profile as Contribution Increases

- Key part of our vertical integration.
- Ensures operational excellence, productivity improvement and timely reliable delivery to customers.
- Stable earnings profile buffers against the volatility in coal price.
- Actively pursue third-party revenue growth from these businesses.



		Units	2020	2019	2020 vs. 2019
SIS	Overburden Removal	Mbcm	163.27	230.99	-29%
313	Coal Production	Mt	41.48	49.20	-16%
МВР	Coal barging	Mt	47.11	51.24	-8%



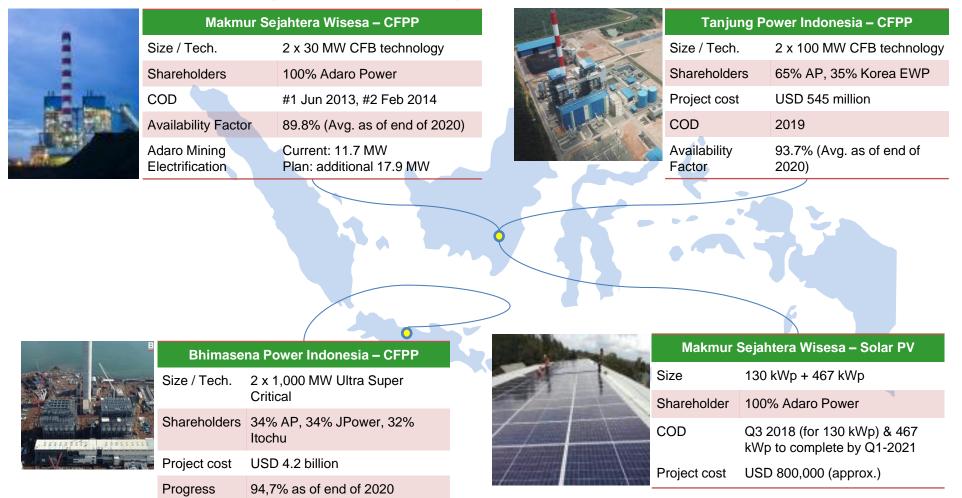
# Adaro Power & Adaro Water





## Adaro Power is one of the largest IPP in Indonesia with 2,260 MW of gross power generation capacity





Apart from improving the performance of its already-operated power plants and completing the construction, Adaro Power continues to study renewable power projects such as biomass, wind power, and solar PV to support PLN through unsolicited proposal and tenders. Adaro Power is also in the process of developing captive use power generation projects for the Group's other business units such as IBT (Genset & Solar PV) and AMC (Mini-hydro)

# Adaro Water currently owns & operates 1,670 lps of WTPs, as well as supporting mining operations through its slurry management business unit



and Sugaran		Dumai Tirta Pers	che		and the	А	daro Wamco I	Prima
	Locatio		baua			Location	Tanjung, Sou	uth Kalimantan
	2 3 3 4 6					Business	Mining pump	s services
A STR. TR.	Size	450 lps			Ser.	Adaro shares	60%	
Mart N		shares 49%			- war	Status	Operation	
	Status	First phase (50 d	lps) completed an					
and the second s								
		0				1.11.1	Dru	padi Tirta Intan
							Location	Banjar, South Kalimantan
							Size	500 lps
			• •				Adaro shares	
							Status	
	Drup	adi Tirta Gresik					Status	In operation since 2
	Location	Gresik, East Java				6		
	Size	400 lps					Adaro Tirta N	/lentaya
	Adaro shares	100%			A CONTRACTOR	Location	Sampit, Cen	tral Kalimantan
	Status	In operation since 2012		~		Size	320 lps (con (capacity)	tract) 400 lps
			_		15	Adaro shares	90%	
					20	Status		up to 250lps & a (93% as of end of

Construction (93% as of end o 9M20) (up to 150lps)

Adaro Water is currently in the process to achieve operational excellence through continuous improvement in its operating subsidiaries, including WTPs operations and slurry pumps operations. Meanwhile, on the construction side, Adaro Water continues to ensure that the project can achieve its goals in terms of schedule, budget & quality. From business development perspective, Adaro Water continues to actively seeking for new projects through PPP, non PPP and acquisition.





# Sustainability and Green Initiatives

### Balance of People, Planet and Profit







- We strive to balance our responsibilities among the generation of profit, the utilization of planet and employment of people.
- Our corporate social responsibility programs focus on five main areas: education, economic development, health, environmental enhancement, and socio-cultural enrichment.
- Our environmental programs cover four main areas: land, air, water, and biodiversity.
- Adaro Energy is rated BB on MSCI ESG ratings.

### Awards and Recognitions

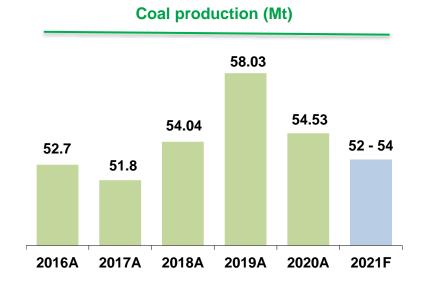


2011	2012	2013	2014	2015
PROPER green award Ministry of Environment & Forestry	PROPER gold award Ministry of Environment & Forestry	PROPER green award Ministry of Environment & Forestry	PROPER green award Ministry of Environment & Forestry	PROPER green award Ministry of Environment & Forestry
Indonesia CSR award, two platinum For free cataract eradication & clean water programs Ministry of Social Affairs Aditama gold award For environment excellence in the coal sector Ministry of Energy & mineral resources	Aditama gold award For environment excellence in the coal sector Ministry of Energy & mineral resources Social empowerment award Won nine awards honoring companies that run CSR programs Ministry of Human Dev	Aditama gold award For environmental excellence in the coal sector Ministry of Energy & mineral resources Global CSR bronze award For sustainable clean water program Pinnacle Group Global CSR	Aditama gold award For environmental excellence in the coal sector Ministry of Energy & mineral resources Bronze sustainability award For sustainable investment RobecoSAM	Cultural based community empowerment award Awards in several categories Corporate Forum for Community Development & Ministry of Human Dev Bakti Husada award For community health development Ministry of Health
2016	2017	2018	2019	2020
2016 PROPER green award Ministry of Environment & Forestry	2017 PROPER green award Ministry of Environment & Forestry	2018 PROPER green award Ministry of Environment & Forestry	2019 PROPER gold award Ministry of Environment & Forestry	2020 PROPER gold award Ministry of Environment & Forestry
PROPER green award Ministry of Environment &	PROPER green award Ministry of Environment &	PROPER green award Ministry of Environment &	PROPER gold award Ministry of Environment &	PROPER gold award Ministry of Environment &

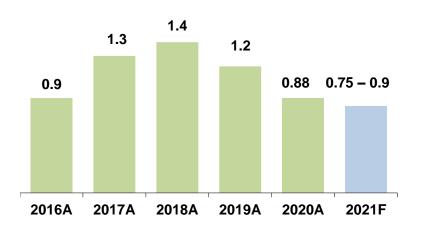
• • •



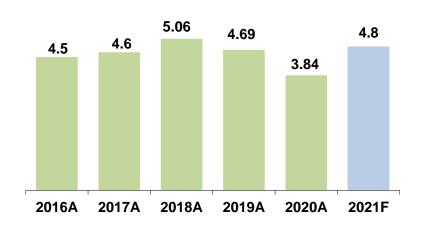
## Adaro Energy 2021 Guidance



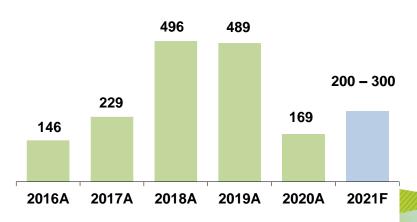
#### **Operational EBITDA (US\$ billions)**



Consolidated planned strip ratio (bcm/t)



#### Capital expenditure (US\$ millions)



 $\bullet \bullet \bullet$ 

## Conclusions and takeaways



- Despite alternative energy push, coal will remain as an important part of the global energy mix, especially in Asia where coal continues to dominate the energy mix of most countries in years to come due to its availability and affordability.
- Advanced technologies used in new coal fired power plants enable the use of coal with lower heat value and prefer the use of coal with low pollutant content, which will benefit Indonesian coal producers.
- Long term fundamentals for coal remains promising.
  - ✓ Indonesia, Southeast Asia and South Asia will be the main demand drivers.
- Adaro's integrated business model has been proven to be resilient during difficult market condition as it enables us to better control our costs and risks.
- Adaro offers a complete portfolio of coal products from low CV thermal coal to premium hard coking coal, providing us with flexibility in the coal market.
- Adaro pays regular dividend with average payout ratio of ~40% since IPO in 2008. In total we have paid more than US\$1.6 billion in dividend.



## Thank You

